




## STANDARD FEATURES



- High impact vinyl construction with fusion welded frames and sashes provides the utmost strength and integrity.
- Super Spacer® Warm Edge
   Technology provides barrier to heat transfer in insulating glass unit.
- IntelliGlass low-E glass with argon fill provides ENERGY STAR thermal performance.
- Double weatherstripped integral interlock meeting rail resists air and water infiltration.
- Heavy duty screen with extruded aluminum frame and fiberglass mesh provides a much improved and unobstructed view.
- Reinforced operable sash and pull handle adds rigidity and strength.
- 7. **DP-50 rating** is engineered to perform in any weather.
- Low rise heavy duty aluminum threshold sill design minimizes tripping while also keeping water out.
- Adjustable sash rollers cause smooth and quite operation.
- 10. Door can be mulled with side lites or transoms.
- 11. Lifetime Limited Warranty.





NOMINAL SIZE	DOOR SIZE				
5068	58-3/4" x 79-1/2"				
6068	70-3/4" x 79-1/2"				
8068	94-3/4" x 79-1/2"				

Custom sizes also available

			No Grids			With Grids		
THERMAL PERI	FORMANCE	U-Value	SHGC	VLT	CR	SHGC	VLT	CR
Clear G	lass	.46	.62	.66	43	.55	.58	43
IntelliGlass Low E		.32	.30	.54	52	.27	.48	52
IntelliGlass Low E / Argon		.28	.30	.54	55	.26	.48	55

6



## **ULTIMATE CLIMATE CONTROL**

**EXCEPTIONAL DESIGN. OUTSTANDING PERFORMANCE.** 



The sliding door operates smoothly on heavy-duty steel tandem rollers.




Our sliding door is secured with colormatching die cast handle sets or optional Signature Series handle sets.



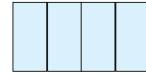
Optional kick lock provides additional security.

# MAKE IT YOURS...



#### **STYLES**







2 Panel Door

Door with Sidelites

Transom

### **COLORS**









White PVC (standard)


Clay PVC

Bronze Exterior Laminate

Black Exterior Laminate

#### **GRIDS**

#### **Patterns**





Flat

Georgian



107 Pierce Rd.

















